District 28 U

-0.4

-0.8

-1.2

-1.6

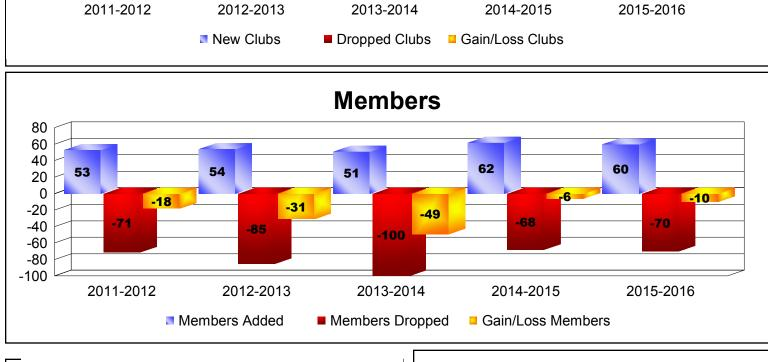
-2

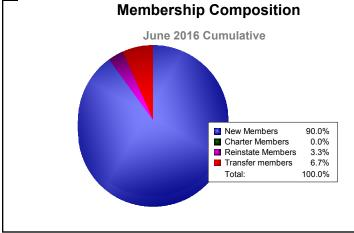
-1

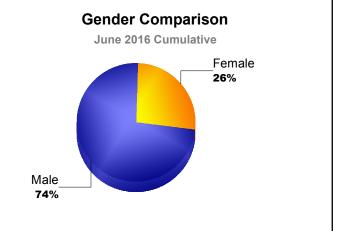
Year	New Clubs	Dropped Clubs	Gain/ Loss Clubs	New Members	Charter Members	Reinstate Members	Transfer Members	Total Member Added	Total Members Dropped	Gain/ Loss Members
2011-2012	0	0	0	52	0	0	1	53	-71	-18
2012-2013	0	-2	-2	42	4	1	7	54	-85	-31
2013-2014	0	-1	-1	49	0	2	0	51	-100	-49
2014-2015	0	-1	-1	58	0	3	1	62	-68	-6
2015-2016	0	-1	-1	54	0	2	4	60	-70	-10
Average	0	-1	-1	51	1	2	3	56	-79	-23

-1

-1







-2

-2